

# IT6860A/B & IT6870A/B Dual-range Power Supply

IT6860 series are high performance single output dual range programmable DC power supplies. It built-in USB and RS232 interfaces, supporting fast and stabile programming procedures. With high resolution of 1mV/0.1mA. They are designed to meet the needs of R&D design verification, production testing, QA verifications and other applications.



#### Features

- Dual range ouput
- Bright VFD display
- Convenient data entry via knob or numerical key pad
- High accuracy and high resolution
- Low ripple and low noise
- Intelligent fan control, energy conservation, noise reduction
- Output voltage and current values accordance with procedure
- Timer function (0.1~9999.9S)
- Built-in RS232/USB communication interface
- Support SCPI command,compatible IT6800 frame formate protocol

# Dual-range Output

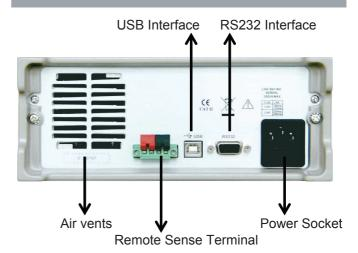
Take IT6862A as an example:

- High voltage range:0-32V,3A
- Low voltage range:0-12V,6A

IT6800A series power supplies give you the flexibility to select from dual output ranges. Normally,if user purchase a 32V/3A/96W power supply,the current working range is limited to 3A.But for IT6862A,user could get a high current working limitation by switch the working range. This feature greatly saves customer's cost.

#### Model Voltage Current IT6861A 20V/8V 5A/9A IT6862A 32V/12V 3A/6A IT6863A 72V/32V 1.5A/3A 4A/7A IT6872A 32V/15V IT6873A 75V/32V 2A/4A IT6874A 150V/60V 1.2A/2A

### Rear Panel Of IT6860A



\*Compared to IT6860A series power supplies,IT6860B series has add GPIB interface besides built-in RS232 and USB interface.



Телефон: +7 (499) 685-4444

info@4test.ru www.4test.ru

<sup>\*</sup>IT6860B series power supplies have built-in GPIB, RS232 and USB interfaces

# IT6860A/B & IT6870A/B Power Supply

### **Specifications**

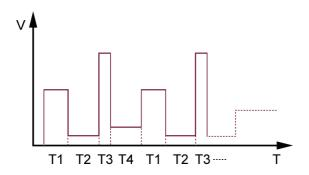
		IT6861A	IT6862A	IT6863A	IT6872A	IT6873A	IT6874A
Output Ratings		0-20V.5A/0-8V.9A	0-32V.3A/0-12V.6A	0-72V.1.5A/0-32V.3A	0-35V,4A/0-15V,7A	0-75V,2A/0-32V,4A	0-150V 1, 2A/0-60V 2A
Load Regulation	Voltage	≤0.01%+4mV	≤0.01%+3mV	≤0.01%+3mV	≤0.01%+5mV	≤ 0.01%+4mV	≤0.01%+4mV
	Current	≤0.01%+2mA	≤0.01%+2mA	≤0.01%+2mA	≤0.01%+3mA	≤0.01%+2mA	≤0.01%+2mA
Line Regulation	Voltage	≤0.01%+4mV	≤0.01%+3mV	≤0.01%+3mV	≤0.01%+5mV	≤0.01%+4mV	≤0.01%+4mV
	Current	≤0.01%+2mA	≤0.01%+2mA	≤0.01%+2mA	≤0.01%+3mA	≤0.01%+2mA	≤0.01%+2mA
Setup Resolution	Voltage	1mV	1mV	1mV	1mV	1mV	1mV(<100V) 10mV(≥100V)
	Current	0.1mA	0.1mA	0.1mA	0.1mA	0.1mA	0.1mA
Read Back Resolution	Voltage	1mV	1mV	1mV	1mV	1mV	1mV(<100V) 10mV(≥100V)
	Current	0.1mA	0.1mA	0.1mA	0.1mA	0.1mA	0.1mA
Setup Accuracy	Voltage	≤0.04%+8mV	≤0.04%+8mV	≤0.04%+8mV	≤0.04%+8mV	≤0.04%+8mV	≤0.05%+20mV
	Current	≤0.1%+5mA	≤0.1%+5mA	≤0.1%+5mA	≤0.1%+5mA	≤0.1%+5mA	≤0.1%+5mA
Read Back Accuracy	Voltage	≤0.04%+8mV	≤0.04%+8mV	≤0.04%+8mV	≤0.04%+8mV	≤0.04%+8mV	≤0.05%+20mV
	Current	≤0.1%+5mA	≤0.1%+5mA	≤0.1%+5mA	≤0.1%+5mA	≤0.1%+5mA	≤0.1%+5mA
	DMV	≤2mVp-p / 0.5mVrms(20V/5A	) ≤3mVp-p/0.5mVrms(32V/3/	A) ≤3mVp-p/1mVrms	≤3mVp-p/1mVrms	≤3mVp-p/1mVrms	≤5mVp-p/1.5mVrms
Ripple (20Hz-20MHz)		≤3mVp-p/1mVrms(8V/9A)	≤4mVp-p/1mVrms(12V/6/	A) ≤3mVp-p/1mVrms	≤3mVp-p/1mVrms	≤3mVp-p/1mVrms	≤5mVp-p/1.5mVrms
	DMA	<9 mArms	<7mArms	<6mArms	<6mArms	<6mArms	<6mArms
	CMA	<1.5µArms	<1.5µArms	<1.5µArms	<1.5µArms	<1.5µArms	<1.5µArms
Up Time	10%-90%	<90ms	<90ms	<90ms	<90ms	<120ms	<150ms
Down Time	90%-10%	<150ms	<200ms	<250ms	<350ms	<450ms	<2s
Dynamic recovery time	Recovery 75mV	<50µS	<50µS	<50µS	<50µS	<50µS	<100µS
Dimension (W*H*D)	Size			214.5mm*88.2mm	*354.6mm		

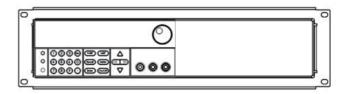
## **Output Timer Function**

IT6860 series power supplies support output timer function. When you enable the function, the "Timer" indicator will lit on the VFD. When the output is "on", the output will turn off automatically after the time elapsed

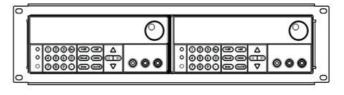
#### List Mode

List mode allows user to create a sequence of steps, store it into the power supply's non volatile memory and execute it. The input parameters for generating a list include the name of the list file, the input steps (no more than 150 steps), the step time (the minimum is 100mS) and the value of each step.





19" installation (One unit)



19" installation (Two units)

#### Standard Accessories:

Power Cord	
Test Report	
User Manual	

### **Optional Accessories:**

### IT-E151 Mounting Kit

\*Note: IT6860A series power supplies have built-in RS232 and USB interfaces.

